



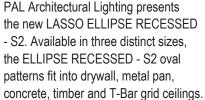
2.365" Wide X 3.937" High (3.385" with Flange)

43" X 56" Dimension

52" X 78" Dimension

### **ELLIPSE RECESSED - S2**

#### **OVAL PATTERNS**



At only 2.365" in width, the ELLIPSE RECESSED - S2 is a sleek, compact form that creates a minimal spatial footprint, while at the same time creating striking architectural statements.

Type:

Project Name:

Catalog Number:

#### **SPECIFICATIONS**

#### Housing

Constructed of extruded aluminum and available in three standard elliptical-shape sizes. \*See dimensions at left.

Standard flange finish is textured matte white or textured matte black. Custom flange colors are also available.

#### Lens/Diffusers

(FAL) Frosted acrylic snap-in lens, with magnetic retention location locks.

(PL) Heavy-duty polycarbonate snap-in lens, with magnetic retention location locks. Lens is IK08 rated for impacts.

#### **Gear Tray/LED Module**

Removeable gear tray is constructed of solid aluminum, has LED module attached and is designed for quick and simple 'single person' installation or removal.

#### **Color Temperatures/CRI**

LED light sources are available for the following Co-ordinated Color Temperatures (CCT): Standard: 3000K, 3500K, 4000K, & 5000K

Tunable White: Variable CCT range from 2700K thru 6500K.

RGBW: (Red, Green, Blue, White) color-changing logic module is rated at 90+ CRI and is available in standard High Output and Medium Output.

Contact factory for available custom outputs. Color Rendering Index (CRI): Standard: 90

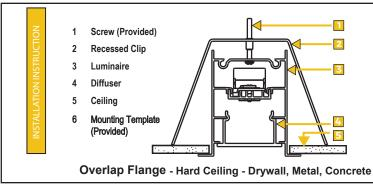
#### Warranty

10-year limited warranty. No other warranty is expressed or implied. Complete warranty terms can be accessed by visiting: https://pal-lighting.com/company/warranty

#### Certifications

Fixtures are UL listed for use in 'Dry or Damp Applications'. Fixtures are CE listed for the European market. Fixtures also carry an EMC rating (electromagnetic compatibility).

#### Mounting



\*Link to Installation Instructions









75" X 88" Dimension





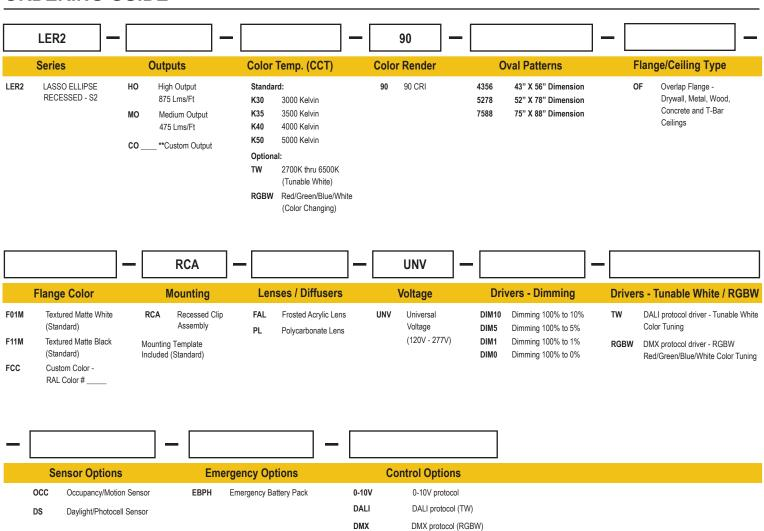




## **ELLIPSE RECESSED - S2 OVAL PATTERNS**



#### **ORDERING GUIDE**



CASAMBI

#### Notes:

- 1. All fixtures are factory pre-wired for a single circuit.
- 90+ CRI standard power supply (driver) is UL recognized, and is available with 0-10V dimming capability as well as 120 thru 277 universal voltage.
- Tunable White power supply (driver) is UL recognized, and is compatible with DALI control protocols.
- RGBW power supply (driver) is UL recognized, and is compatible with DMX control protocols.
- LASSO ELLIPSE RECESSED S2 oval fixture patterns are IP20 rated for indoor use only.
- 6. Mounting Template matching the fixture pattern shape is included with fixtures.



Casambi Protocol Wireless

Control System



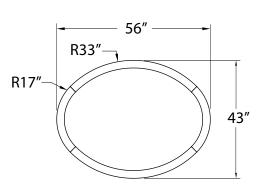


# **ELLIPSE RECESSED - S2 OVAL PATTERNS**

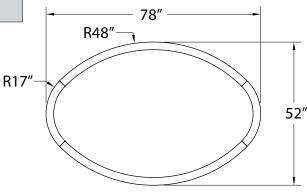
## **Standard Dimension Options**

#### **DATA TABLE**

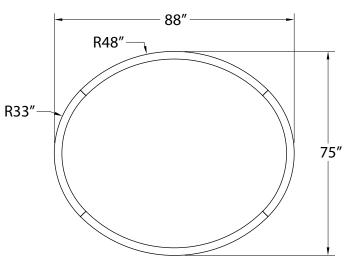
Optic Module LED Engine	Optimized	CRI	90+
		Lumen Maintenance	82,000 Hours
Warranty		10 years	
Dimensions		Profile size: 2.365" W X 3.937" H - Overall Patterns: See plan views at right.	
Weight		Ellipse 43" X 56 Pattern: 21.4 lbs. / Ellipse 52" X 78" Pattern: 28.2 lbs. / Ellipse 75" X 88" Pattern: 34.2 lbs.	
IP Rating		IP20 (dry indoor application only)	
Compatible ceiling		Suitable for drywall ceilings, metal pan, concrete, timber & T-Bar Grid ceilings	
Mounting		Gyprock (drywall) clips as standard	



43" X 56" Ellipse



52" X 78" Ellipse



75" X 88" Ellipse